

Curriculum

Our Curriculum

Your child learns and develops in a supportive and caring environment

We recognise and celebrate your child's achievement


We stretch and challenge your child to ensure they progress and reach their full potential



Our teaching and learning is.....

Hands on

Meaningful



Flexible

Appropriate

Relevant

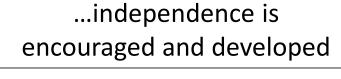
To empower your child for their next steps in education, we ensure......







....that learning to communicate is at the heart of everything we do!








....that skills are developed which can be used in lots of different situations



Our curriculum supports and enables children to be happy, resilient, independent and have a voice which is listened to



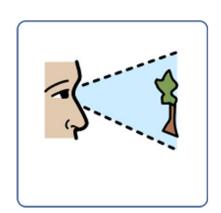
Which curriculum pathway is right my child?



We use our knowledge of your child

We observe what your child can do and what they need to learn next

We continually assess their learning



Can my child change pathways?





YES!! Our approach is flexible to ensure it always meets the needs of your child

We understand that your child may be working at different levels for different areas of the curriculum so they can be accessing elements from different pathways at the same time





Getting ready to learn

To be able to engage with learning your child needs to comfortable Here are some approaches we use to support them(this is not an exhaustive list)



Personal care



Breakfast, lunch and snacks




Time



Getting ready to learn



Supportive environment



Movement



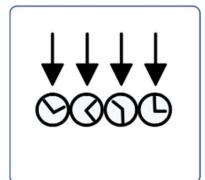
Sensory input



Activities which calm



Getting ready to learn



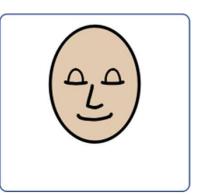
Routines and structure



Quiet environment



Calm environment



Comfortable! Regulated! Ready to Learn!



Green Pathway


The Green Pathway for our early sensory learners

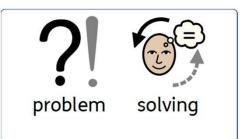
What are our aims?





- Your child will be starting to use emerging conventional communication through greeting known people and initiating interactions
- Your child will be able to respond to options and choices





- Your child starting to problem solve
- Your child will be able to explore objects and events for more extended periods of time.

The Green Pathway for our early sensory learners

Curriculum Area	Strand	Definition	
My Communication:	Expressive Communication	My ability to communicate to get my needs met whether	
Communication & Interaction		through intentional or pre-intentional ways	
	Receptive Communication	My ability to understand simple verbal and symbolic	
		communication and body language	
	Exploration	My response to a new stimulus. This skill drives forward	
		the acquisition of new knowledge and skills.	
	Realisation	My reaction linked to the introduction of a stimulus	
	Anticipation	My ability to predict, expect or link a stimulus with an	
		event	
	Persistence	My ability to sustain my attention and therefore begin to	
My Thinking & Problem Solving:		develop my conceptual understanding	
Cognition & Learning (Engagement)	Initiation	My ability to investigate an activity or stimulus to bring	
		about a desired outcome	
by Creativity and The World About Me are used as vehicles to support the development of my communication, thinking & problem solving and PSHE			

My Creativity and The World About Me are used as vehicles to support the development of my communication, thinking & problem solving and PSHE skills

The Green Pathway for our early sensory learners

Curriculum Area	Strand	Definition
My PSHE: Social, Emotional &	Emotional Affection	My ability to recognise my own feelings, control my
Mental Health		behaviours and show my emotions
	Social Affection	My ability to get my needs met and co-operate with
		others
	Visual Operation	My ability to sense and perceive light
	Auditory Operation	My ability to sense and perceive sound
	Olfactory / Gustatory Operation	My ability to sense and perceive smell and taste
	Vestibular Operation	My ability to sense and perceive balance and motion
	Proprioceptive Operation	My ability to sense and perceive my own body in space
	Fine Motor Operation	My ability to use precise movements that use small
		muscles (fingers, toes, wrists, lips, tongue)
My PSHE: Sensory & Physical	Gross Motor Operation	My ability to use bigger movements that use large
		muscles (arms, legs, torso, feet)

Here are some ideas of activities you could do at home..

Sharing stories

Physical activity

Community visits e.g. supermarket, library, swimming pool, parks

Helping with jobs e.g. tidying up, making bed, washing pots

Arts and crafts

LEARNING AT HOME

Play e.g. toys, games, sensory play, role play, music, puzzles

Use symbols at home

Promote their independence

Offer choices

Cooking and baking